# SAACS Advisory Board Monthly Statistical Update

- FY 2023 YTD THROUGH DECEMBER 2022 -

### STRATEGIC PRIORITY #1: Enhanced Enforcement SERVICE REQUESTS RECEIVED

Includes requests from residents through 3-1-1.

<b>Priority Level</b>	1	2	3	4	5	6	7	8	9	TOTAL
Historic Average*	0	2,300	530	30	3,891	2,085	3,621	3,054	3,799	19,310
Actuals	0	2,954	578	40	3,127	2,513	4,799	2,884	5,395	22,290
Variance	0	654	48	10	(764)	428	1,178	(170)	1,596	2,980

### COMPLIANCE (SLA) RATE

Percent of initial requests from residents that are responded to within established SLA.

Priority Level	1	2	3	4	5	6	7	8	9	TOTAL
Historic Average*	93.1%	94.4%	81.8%	55.7%	60.7%	68.6%	68.6%	88.6%	99.8%	77.5%
Actuals	0.0%	89.8%	81.7%	70.0%	41.6%	59.6%	43.1%	91.3%	99.8%	75.7%
Variance	(93.1)	(4.6)	(0.1)	14.3	(19.1)	(9.0)	(25.5)	2.7	0.0	(1.8)

PRIORITY 1: Calls by default are assigned priority level 1.

PRIORITY 2: Sick/ Injured, SAPD Officer

**PRIORITY 3:** Bites (Critical), Cruelty

**PRIORITY 4:** Illegal Sales

**PRIORITY 5:** Aggressive (Critical), Bites (Non-Critical)

**PRIORITY 6:** Neglect, Trapped/Confined

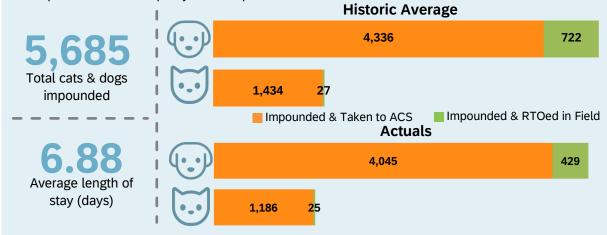
**PRIORITY 7:** Aggressive (Non-Critical)

**PRIORITY 8:** Public Nuisance, Permits

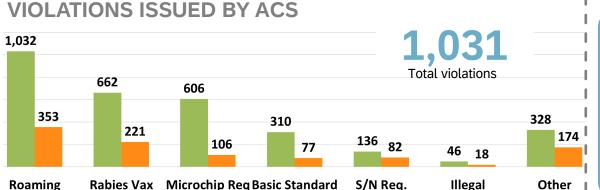
PRIORITY 9: Stray/ Roaming, Customer Service Compliments / Com-

#### SHELTER INTAKE

"Impounded & RTOed in Field" are pets that were impounded and immediately returned to their owner by the impounding Officer. These pets did not take up any kennel space at ACS.



shelter inventory Current shelter inventory



of Care

Sale/Breeding

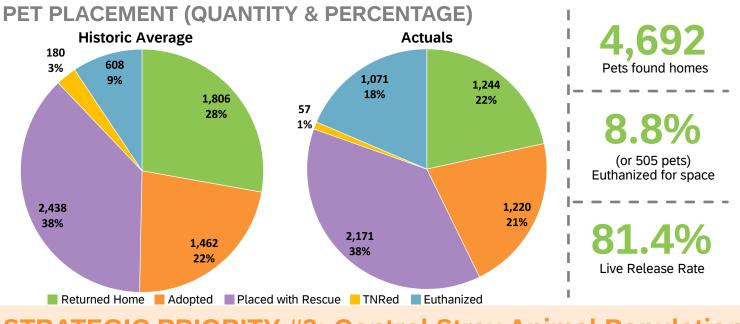
"OTHER" can include animal abandonment/ neglect, illegal tethering, aggressive/dangerous dog violation, permit violations, illegal animals, nuisance, inhumane trapping, cruelty, animal fighting, notice of violations, and more.

Historic Average

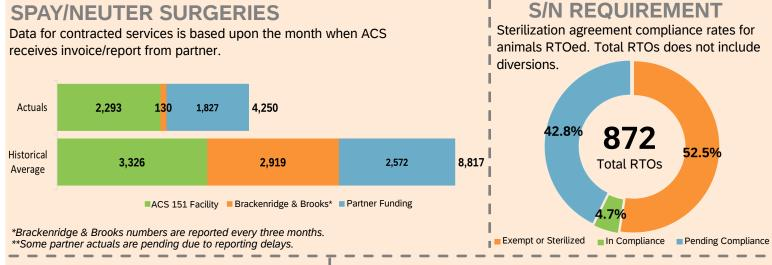
<sup>\*</sup> As of July 2022, ACS has revised it's priority level system. Historical averages have been updated to fit new definitions

Actuals \* Historic Average = Prior 3 Year Rolling Average

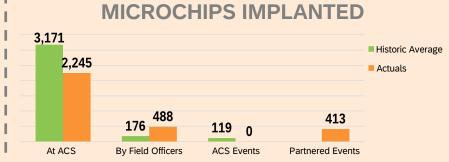
## STRATEGIC PRIORITY #2: Increase Live Release Rate



## STRATEGIC PRIORITY #3: Control Stray Animal Population



DEATH BY VEHICLES							
	Historic Average	Actuals	Variance				
Dogs	2,161	2,756	595				
Cats	2,593	2,699	106				
TOTAL	4,754	5,455	701				



## **STRATEGIC PRIORITY #4: Engage & Educate**

	Historic Average	Actuals	Variance
Volunteer Hours	2,564	2,836	272
Media Interactions	240	165	(75)

2,758,012
Digital Outreach

199,670
Digital Engagement